

Amos A. Lawrence School

School Staff Spring 2019



Report created by Panorama Education



Summary

Topic Description	Results	Compa	Comparison	
District Climate	46% ▲15 since last survey	50%	Brookline Public Schools	
Educating All Students	61% ▲ 10 since last survey	73%	Brookline Public Schools	
Feedback	31% •9 since last survey	30%	Brookline Public Schools	
Professional Learning	46% 8 since last survey	38%	Brookline Public Schools	
School Climate	64% -23 since last survey	67%	Brookline Public Schools	
School Leadership	63% 42 since last survey	54%	Brookline Public Schools	
Staff-Family Relationships	80% ►16 since last survey	72 %	Brookline Public Schools	



Staff-Leadership Relationships	79% - 42 since last survey	68%	Brookline Public Schools
Teaching Efficacy	47% -3 since last survey	63%	Brookline Public Schools

100 responses



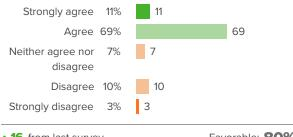
District Climate



District average: **50%** Brookline Public Schools

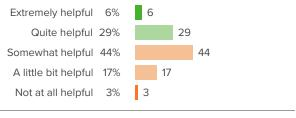
How did people respond?

Q.1: At work I have the opportunity to do what I do best every day.



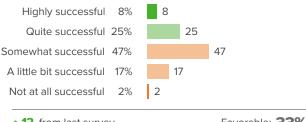
▲ 16 from last survey Favorable: 80%

Q.2: How helpful are district leaders in providing the support you need to do your job well?



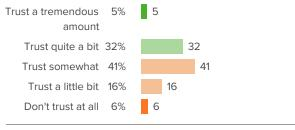
▲ 9 from last survey Favorable: 35%

Q.3: How successful are district leaders in communicating important information to staff?



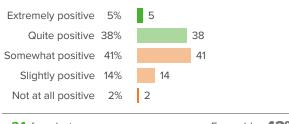
▲ 12 from last survey Favorable: 33%

Q.4: To what extent do you trust the district leaders to do what they say they will do?



▲ 14 from last survey

Q.5: Overall, how positive is the working environment in the district as a whole?



▲ 24 from last survey

Favorable: 43%

Favorable: 37%



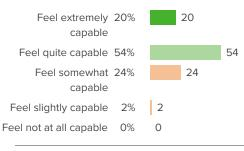
Educating All Students

Your average Change since last survey 100 responses

District average: Brookline Public Schools

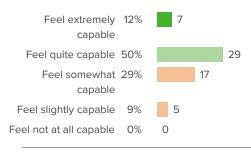
How did people respond?

Q.1: To what extent do you feel capable of interacting with students at this school who are from a different racial and/or cultural background from your own?



4 from last survey Favorable: **74%**

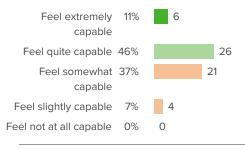
Q.2: When an issue of diversity arises in your class, to what extent do you feel capable of addressing the situation?



▲ 17 from last survey

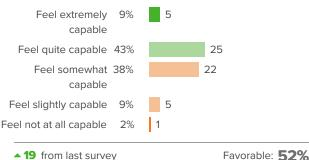
Favorable: 62%

Q.3: To what extent do you feel capable of incorporating material about people from different racial or cultural backgrounds into your curriculum?



▲ 9 from last survey Favorable: 56%

Q.4: To what extent do you feel capable of having conversations about race with your students?



▲ 19 from last survey

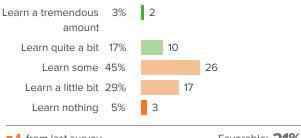


Feedback



How did people respond?

Q.1: How much do you learn from the teacher evaluation processes at your school?

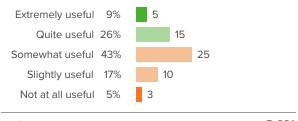


▼ 1 from last survey Favorable: 21%

Q.2: How useful do you find the feedback you receive on your teaching?

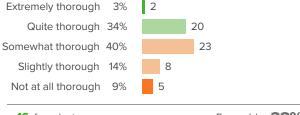
30% Brookline Public Schools

District average:



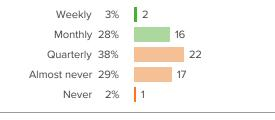
▲ 12 from last survey Favorable: 34%

Q.3: At your school, how thorough is the feedback you receive in covering all aspects of your role as a teacher?



Favorable: 38% ▲ 16 from last survey

Q.4: How often do you receive (formal or informal) feedback on your teaching?



▲ 11 from last survey Favorable: 31%



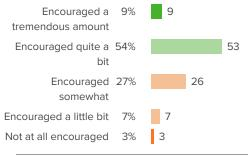
Professional Learning



How did people respond?





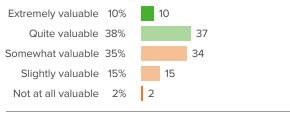


▲ 21 from last survey

Favorable: **63%**

Q.2: How valuable are the professional development opportunities that are organized by this school (or, for BHS teachers, department)?

38%



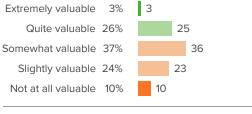
▲ 10 from last survey

District average:

Favorable: 48%

Brookline Public Schools

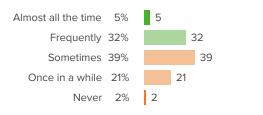
Q.3: How valuable are the professional development opportunities that are organized by district staff?



▼5 from last survey

Favorable: 29%

Q.4: How often do your professional development opportunities help you explore new ideas?

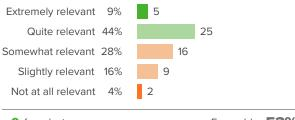


▲ 5 from last survey

Favorable: 37%



Q.5: How relevant have your professional development opportunities been to the content that you teach?



▲ 9 from last survey

Favorable: **53%**

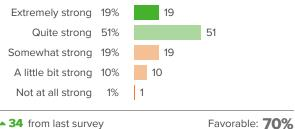


School Climate



How did people respond?

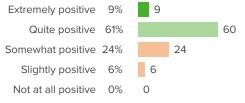
Q.1: To what extent does this school have a strong sense of community?



▲ 34 from last survey

Extremely positive

Q.2: Overall, how positive is the working environment



▲ 57 from last survey

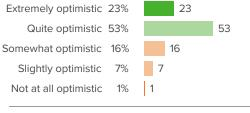
at this school?

District average:

Favorable: 70%

Brookline Public Schools

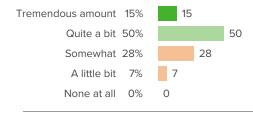
Q.3: How optimistic are you that this school will continue to improve?



▲ 46 from last survey

Favorable: 76%

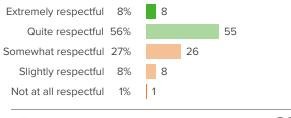
Q.4: To what extent is there a culture of collaboration among educators in their school?



▲ 13 from last survey

Favorable: 65%

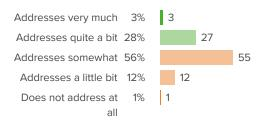
Q.5: How respectful are the relationships between staff and students at this school?



▲ 7 from last survey

Favorable: 64%

Q.6: How well does this school address matters related to students' socioeconomic status?

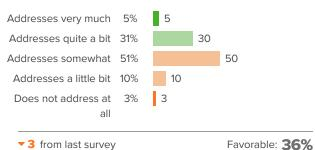


2 from last survey

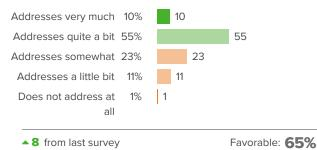
Favorable: 31%



Q.7: How well does this school address matters related to students' race/ethnicity?

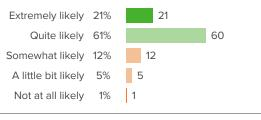


Q.8: How well does this school address matters related to students' disabilities?

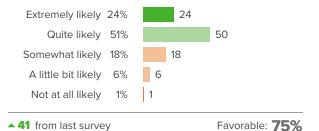


Q.9: If a friend or colleague were looking for a school to send their children, how likely would you be to

recommend this school to them?

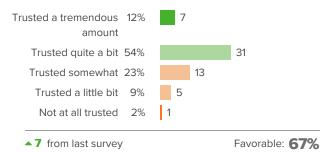


Q.10: If a friend or colleague were looking for a teaching job, how likely would you be to recommend this school to them?



▲ 37 from last survey Favorable: 82%

Q.11: To what extent are teachers at this school trusted to teach in the way they think is best?





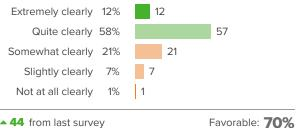
Brookline Public Schools

School Leadership



How did people respond?

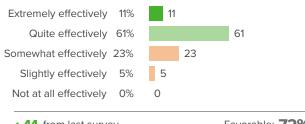
Q.1: How clearly do school leaders communicate and reinforce their goals for this school?



▲ 44 from last survey

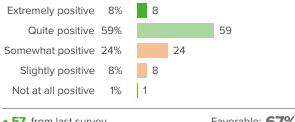
Q.2: How effectively do school leaders communicate important information to staff?

District average:



▲ 44 from last survey Favorable: 72%

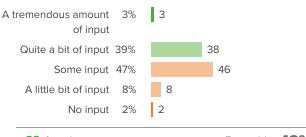
Q.3: How positive is the culture of this school?



▲ 57 from last survey

Favorable: 67%

Q.4: When the school (or, for BHS teachers, department) makes important decisions, how much input do staff members have?



▲ 22 from last survey

Favorable: 42%



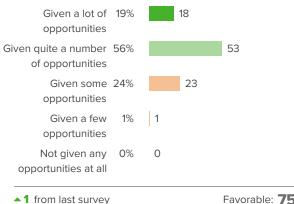
Brookline Public Schools

Staff-Family Relationships

Your average Change since last survey 100 responses

How did people respond?

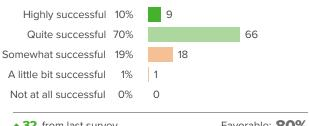
Q.1: To what extent are parents/guardians given opportunities to be meaningfully involved at this school?



Favorable: 75%

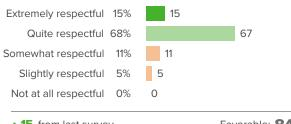
Q.2: How successful is this school in communicating with students' families?

District average:



▲ 32 from last survey Favorable: 80%

Q.3: At this school, how respectful are the parents towards you?



▲ 15 from last survey

Favorable: 84%



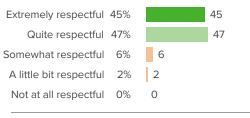
Staff-Leadership Relationships



District average: **68%** Brookline Public Schools

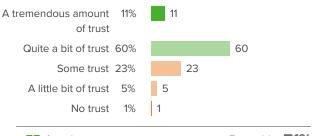
How did people respond?

Q.1: How respectful are this school's leaders towards you?



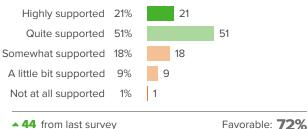
▲ 29 from last survey Favorable: 92%

Q.2: How much trust exists between school leaders and staff?



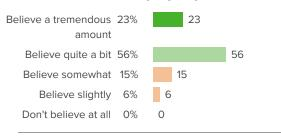
▲ 55 from last survey Favorable: **71%**

Q.3: To what extent do you feel supported by this school's leaders?



44 from last survey Favorable: 12%

Q.4: To what extent do you believe this school's leaders will do what they say they will do?



▲ **39** from last survey Favorable: **79%**



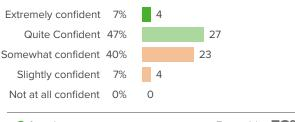
Teaching Efficacy



District average: **63**% Brookline Public Schools

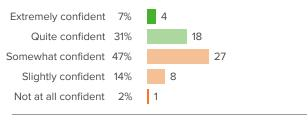
How did people respond?

Q.1: How confident are you that you can meet the learning needs of students with disabilities?



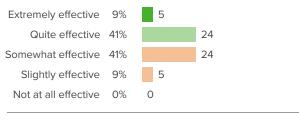
Favorable: 53% ▲ 6 from last survey

Q.2: How confident are you that you can move through material at a pace that works well for each of your students?



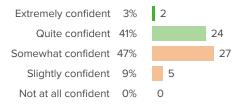
9 from last survey Favorable: 38%

Q.3: How effective do you think you are at managing particularly disruptive classes?



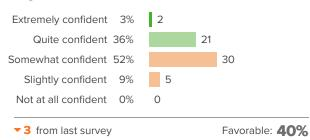
▼1 from last survey Favorable: 50%

Q.4: How confident are you that you can engage students who typically are not motivated?



▲ 5 from last survey Favorable: 45%

Q.5: How confident are you that you can meet the learning needs of students whose first language is not **English?**



Q.6: How confident are you that you can meet the learning needs of your most advanced students?

